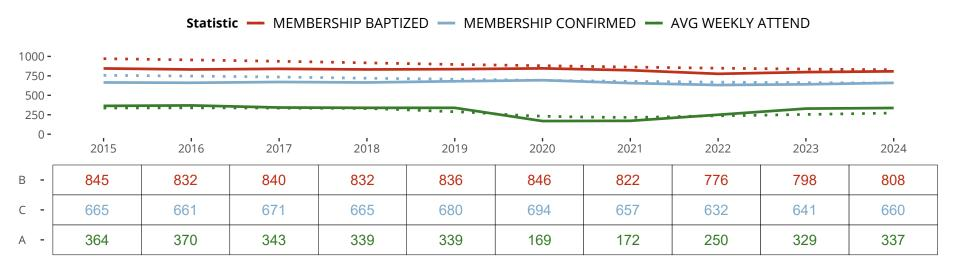
Statistical Profile for: Redeemer Lutheran Church

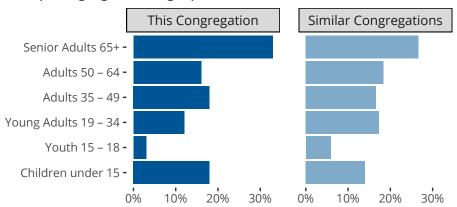
Richmond, VA | Southeastern District | Last Reporting Year: 2024

Ten Year Trends for the Congregation in Membership and Attendance

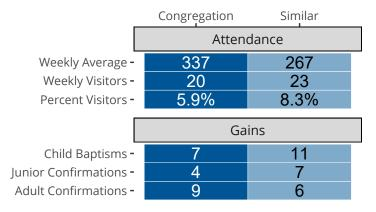


The dotted lines represent the average statistics of congregations with similar Confirmed Membership today.

Comparing Age Demographics of Members



Attendance and Annual Gains




Similar congregations are other LCMS congregations with similar Confirmed Membership to this congregation.

Statistical Profile for: Redeemer Lutheran Church

Richmond, VA | Southeastern District | Last Reporting Year: 2024

Financial Comparison with Similar Size Congregations



The curve represents the distribution of congregations with similar Confirmed Membership. The solid blue line represents the value of this congregation's current statistic. The dashed gray line represents the average value among similar congregations.

Statistical Comparison With District and Synod

_	Value Percentile District Percentile Synod			_	Value Percentile District Percentile Synod		
	People				Financials		
Baptized Membership -	808	95%	93%	Contributions -	\$998,148	95%	94%
Confirmed Membership -	660	95%	93%	Contribs per Cnf. Member -	\$1,512	37%	61%
Worship Attendance -	337	97%	96%	At-Home Expenses -	\$1,338,120	89%	92%
Attendance : Baptized Ratio -	42%	42%	54%	Expenses per Bpt. Member -	\$1,656	56%	69%

Percentile is the congregation's rank as a percentage of the whole (e.g. 50% would be the middle ranking and 99% would be the highest).

If any data on this report is missing, it most likely means the data was not reported for the given year.